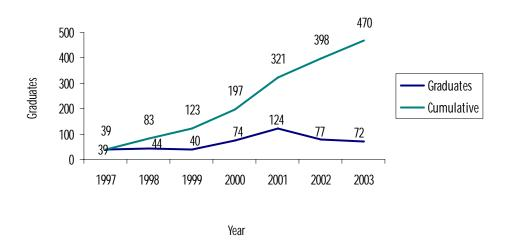
Who We Help

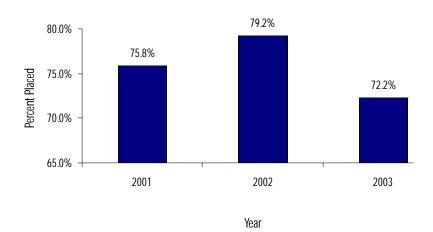
- 84.2% are ages 18-35
- 94.6% are female
- 85.5% are African American
- 22.9% lack a high school diploma or GED
- 72.6% have incomes under \$5,000
- 30.5% are TEA recipients
- 57.2% are Food Stamp recipients

- 72.2% have children under 18
- 64.9% are single, never married
- 88.2% lack a savings account
- 60.2% do not own a car
- 87.8% do not own a home
- 47.3% consider transportation a significant barrier

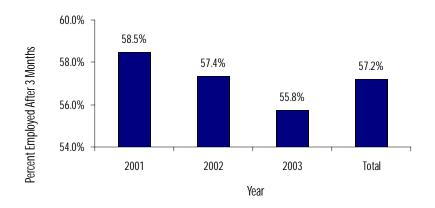
Program Graduates



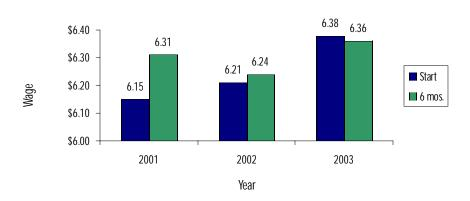
Percent of Graduates Placed in Jobs



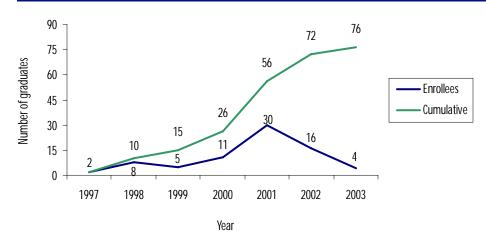
Retention Rates: Percent of Graduates Still Employed After 3 Months



Wage Analysis: Starting Wage and Wage at 6 Months



Graduates Enrolling in Higher Education—Cumulative



| Of the IPE graduates pursuing higher education, 10 have completed degree or certification programs | |
|---|-----------|
| Degree or | Number |
| certification | Achieving |
| RN | 1 |

8

1

LPN

Phlebotomist

